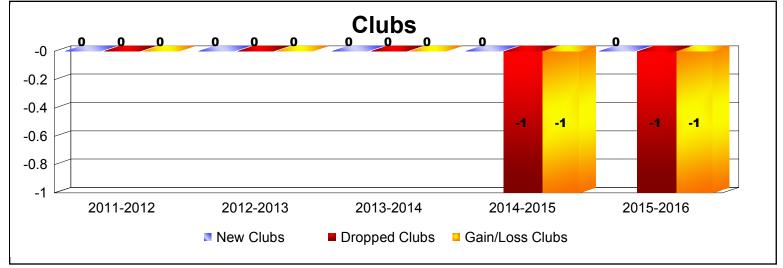
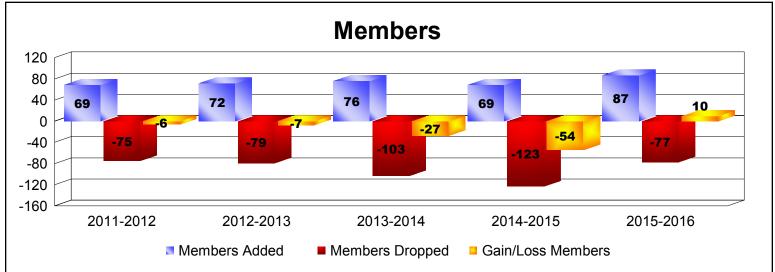
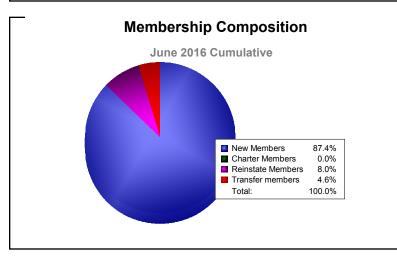
District 1 CS

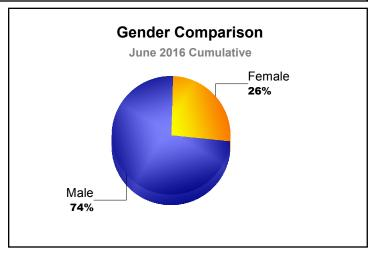
As of June 2016 Cumulative

Year	New Clubs	Dropped Clubs	Gain/ Loss Clubs	New Members	Charter Members	Reinstate Members	Transfer Members	Total Member Added	Total Members Dropped	Gain/ Loss Members
2011-2012	0	0	0	64	0	3	2	69	-75	-6
2012-2013	0	0	0	69	0	0	3	72	-79	-7
2013-2014	0	0	0	74	0	2	0	76	-103	-27
2014-2015	0	-1	-1	62	0	1	6	69	-123	-54
2015-2016	0	-1	-1	76	0	7	4	87	-77	10
Average	0	0	0	69	0	3	3	75	-91	-17









MBR0065 Page 1 of 1 9/15/2016 10:45:42AM